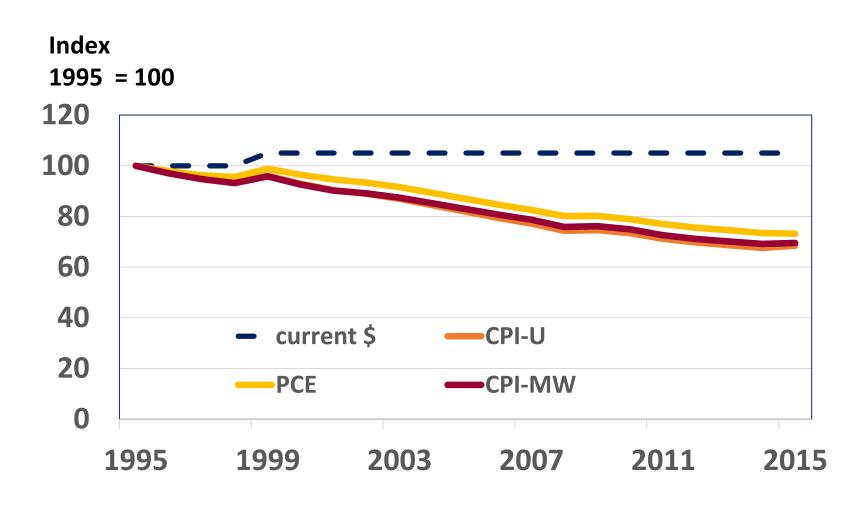
# Minnesota Legislative Salaries: Background Data

Minnesota Legislative Salary Council January 11, 2017

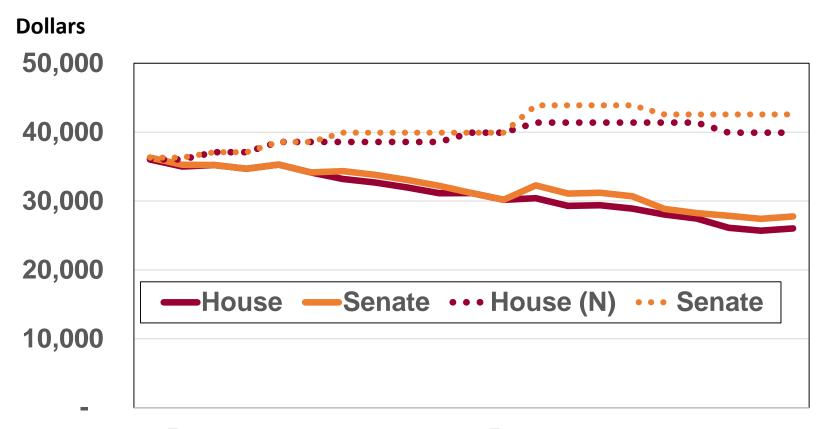
### Minnesota Legislative Compensation

		<u>HOUSE</u>	<u>SENATE</u>
<ul> <li>Base Salary</li> </ul>	\$31,1	L <b>41.00</b>	\$31,141.00
<ul> <li>Per Diem</li> </ul>	8,778.00		11,438.00
<ul> <li>Pension</li> </ul>	2,3	395.14	2,554.74
• Insurance (F)	-	922.00	16,922.00
Insurance (E)	6,430.00		6,430.00
• Total:			
<ul> <li>Employee Only</li> </ul>		\$48,217.45	\$51,563.74
<ul> <li>Family</li> </ul>		\$59,236.14	\$62,055.74

#### Real Legislative Salaries in Minnesota Have Fallen by More than 25 Percent

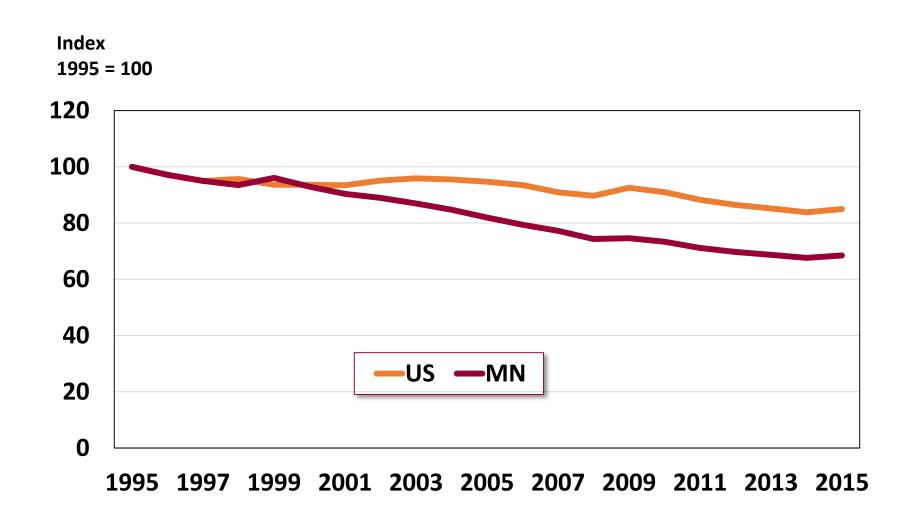


### Minnesota House and Senate Salary History, Real And Nominal, 1995-2015

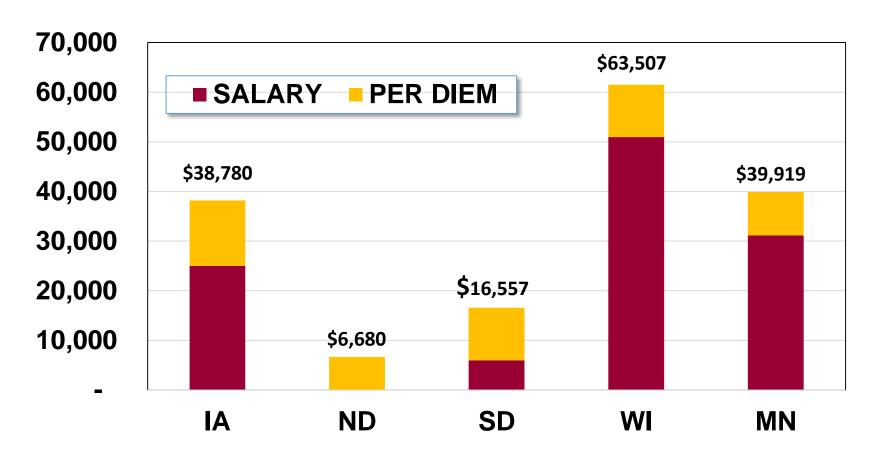


1995 1997 1999 2001 2003 2005 2007 2009 2011 2013

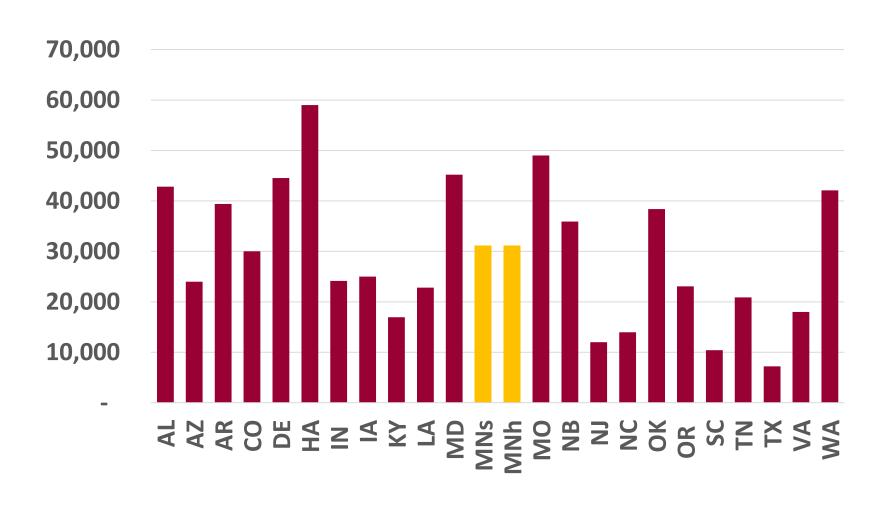
#### Real Minnesota Legislative Salaries Have Fallen Faster than Congressional Salaries



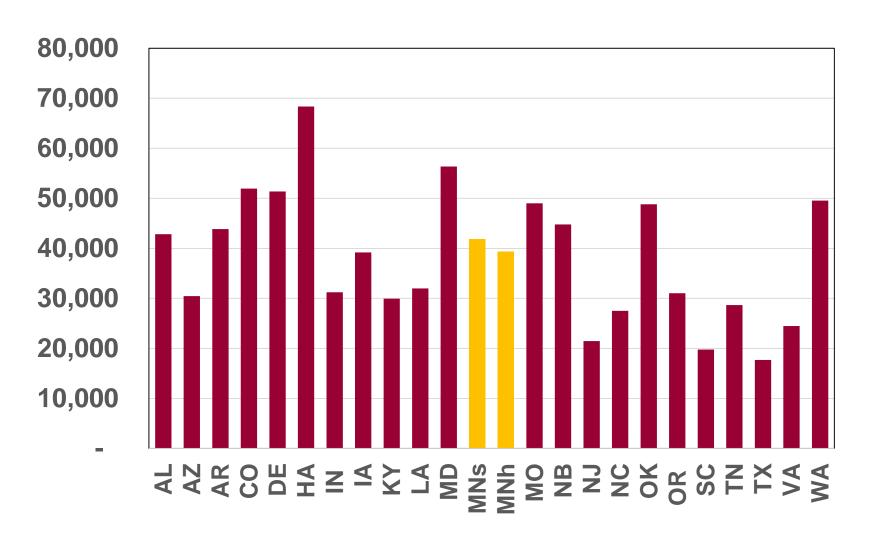
### Salaries and Per Diem Differ in Neighboring States



#### Minnesota's Legislative Salaries Slightly above Average for "Hybrid" States in 2015

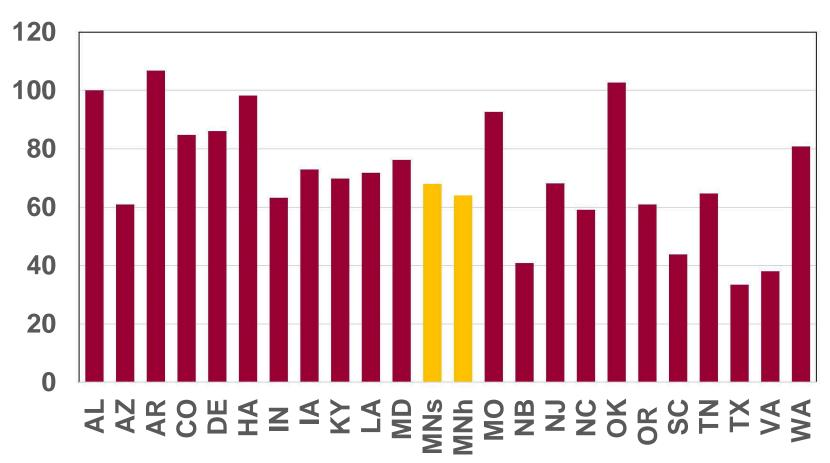


#### Minnesota's Salaries and Per Diem above Average for "Hybrid" States



## Minnesota Salaries and Per Diem Below Hybrid Average as Percent of Median Income

#### **Percent**



#### Minnesota Salaries and Per Diem in Mid Range of Competitive States

